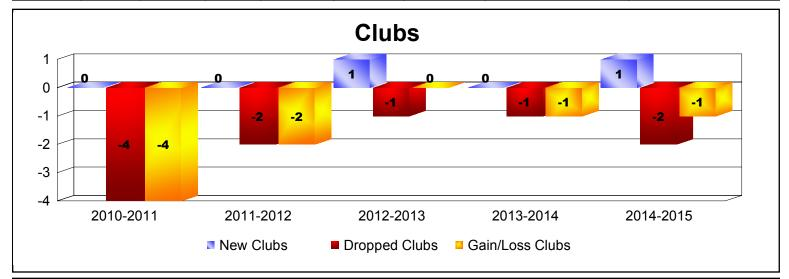
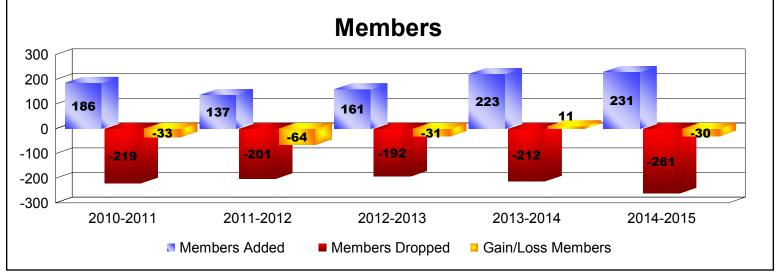
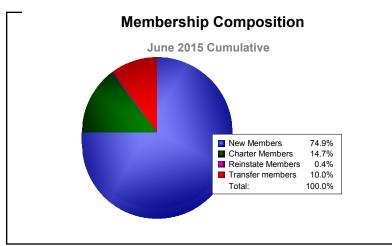
District 202 L

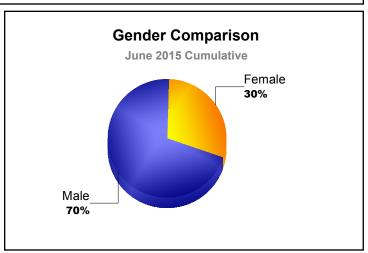
As of June 2015 Cumulative

Year	New Clubs	Dropped Clubs	Gain/ Loss Clubs	New Members	Charter Members	Reinstate Members	Transfer Members	Total Member Added	Total Members Dropped	Gain/ Loss Members
2010-2011	0	-4	-4	152	0	5	29	186	-219	-33
2011-2012	0	-2	-2	116	0	6	15	137	-201	-64
2012-2013	1	-1	0	127	23	4	7	161	-192	-31
2013-2014	0	-1	-1	174	14	6	29	223	-212	11
2014-2015	1	-2	-1	173	34	1	23	231	-261	-30
Average	0	-2	-2	148	14	4	21	188	-217	-29









MBR0065 Page 1 of 1 7/23/2015 9:10:41AM